

L05030 ACCUlight LED Driver 20W, 3-27 Vdc, 350-700 mA L1LDC070S-20E

**Discontinued** 

L05035 ACCUlight LED Driver 20W, 3-27 Vdc, 2 x 350 mA L1M2LDC0350-20E

## **Engineered for Best Fixture Performance**

Fulham LumoSeries drivers are all built on core engineering design principles for exceptional standards of performance and reliability in LED systems. Highest-grade critical components together with design features for thermal management ensure excellent reliability. Our low ripple designs create flicker-free lighting and perfectly smooth dimming. Simplicity of specification and installation is a key characteristic of all Fulham LumoSeries drivers. Hence the wide voltage and current ranges and industry leading low inrush current.



## LED driver for 24 Vdc input with various fixed voltage and current outputs.

#### **Engineered for Performance**

- No inrush current
- No output current ripple
- No EMC behavior

### **Engineered for Reliability**

- Thermal protection (automatic current limiter)
- Short and open circuit protection, overload and overvoltage protection

# **Engineered for Simplicity**

■ Future-proof flexibility – industry leading voltage and current range enabling seamless support of LED generations and minimizing supply chain complexity

### 5 year warranty

Fulham LumoSeries takes pride in the quality of its products. We not only develop all products in house, they are also produced to ensure guaranteed reliability and performance. Fulham LumoSeries drivers come with the assurance of a 5 year warranty. After all, with typical LED lifetimes of 50,000 hours, it is critical to have a power supply with equal reliability.



#### **Product features**

- Supply voltage 32Vdc max.
- Current and fixed voltage setting
- Thermal protection
- Active output overload protection
- Open circuit output voltage protection
- High efficiency across a wide range of loads
- Engineered and Manufactured in Europe
- SELV

#### Certificates and standards

- CF
- SELV

#### Classifications











1



# Specific technical data

Type		Efficiency at full load	Output current	Output voltage range	Open circuit output voltage	Max. output power	Dimming
L05030	Discontinued Control Pulme for controlling, Not for on a new designs.	90 %	350 - 700 mA	3 - 27 Vdc*	32 Vdc	20 W	no
L05035	Discontinued Contact Fulham for availability. Not for use in new designs.	88 %	2x 350 mA	3 – 27 Vdc*	32 Vdc	20 W	0-10V, 1-10V and potentiometer (100K log b)

<sup>\*</sup> Supply voltage must always be at least 3V higher than the forward voltage of the LED(s)

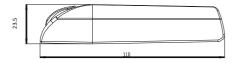
### **Technical data**

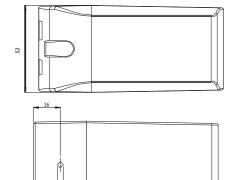
Rated supply voltage	24Vdc
Input voltage	L05030: 17-32 Vdc Discontinued L05035: 12-32 Vdc Discontinued
Output current tolerance	5%
100 Hz ripple current	None
Startup time	< 10ms
Warm up time to 95% of light output	< 30ms
Output isolation	SELV
Surge protection (diff. / comm.)	2 kV / 6 kV
IP classification	IP 20
Circuit lifetime	50,000 hrs at Tc max.
Case dimensions	110 x 52 x 23.5 mm
Case material	Polyamide 6 (PA6)

### Inrush current

-	
Mains max. peak inrush at full load	None

## **Dimensions**





# **Thermal specifications**

Ambient temperature range (Ta)	-20 to 50°C
Maximum case temperature (Tc)	< 85°C*
Storage temperature range	-20 to 50°C



#### Over temperature protection

The LED driver is protected against thermal overload. If the temperature limit is exceeded, the output current is reduced.

### **Active overload protection**

If the maximum output power is exceeded, the LED driver reduces the LED output to a current level within the specifications of the driver. This prevents overload at all times.

### No-load operation

In no-load operation the output voltage will not exceed the specified open circuit output voltage.

### **Active overcurrent protection**

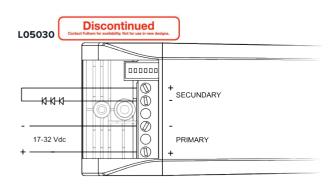
This series do not support hot swapping of the LEDs.

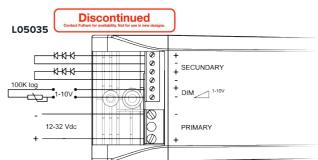
#### **LED** load

Fulham LumoSeries LED drivers are designed to drive passive LEDs, -COB's and LED assemblies

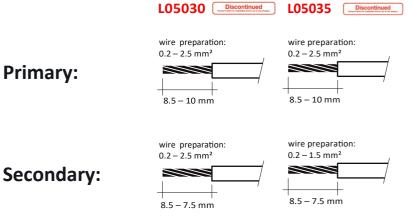
Proper function is not guaranteed when (LED)loads with active components are used.

## Wiring diagram



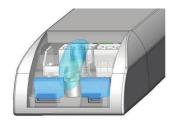


## Wiring of device



## Strain relief

The strain relief inserts can be removed to accommodate wiring of larger diameters.





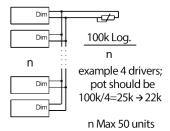
### **Dipswitch settings L05030**

The current settings can be adjusted by using the dipswitches on the driver. The table lists the supported currents.

The switch in the right position (ON) is defined as '1'. The switch in the left position (OFF) is defined as '0  $^{\circ}$ .

### 0/1-10V dimming

In case of multiple drivers on one dimmer, make sure that the wires are Connected according to polarity. Each driver supplies the 0/1-10V dimming bus With 1mA max. (50mA sink capable dimmer can dim 50 drivers).



## L05030 dipswitch settings

#### Switch no

Output	Max output power	1	2	3	4	5	6
350 mA	9.5W	0	0	0	0	0	0
700 mA	19W	0	1	0	0	0	0
4V	5W	1	0	0	1	1	1
5V	6W	1	0	1	1	1	0
6V	7W	1	0	0	1	1	0
8V	10W	1	0	0	0	0	1
10V	12W	1	0	0	0	1	0
12V	15W	1	0	0	1	0	0
24V	20W	1	0	1	0	0	0



# **Ordering data**

Part	Part number	Alternate part number	EAN code	Packaging carton	Multibox carton	Weight per piece
Discontinued L05030 LED Driver 20W 24Vdc, 350- /700mA	L05030	L1LDC070S-20E	8718801703342	20 pieces	240 pieces	82 g
Discontinued L05035 LED Driver 20W 24Vdc, 2x 350mA	L05035	L1M2LDC0350-20E	8718801703359	20 pieces	240 pieces	85 g

Berenkoog 56 NL-1822 BZ Alkmaar The Netherlands

www.Fulham.com

© 2017-2021, Fulham Company All rights reserved. Designs and specifications may change without prior notice. Fulham products are not designed, intended, or authorized for any application in which the failure of the product could cause personal injury.