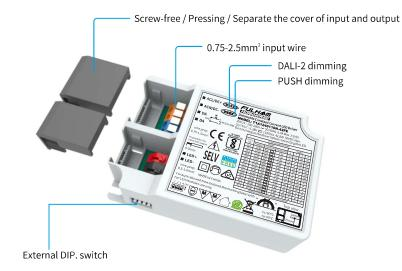




Constant current DT6 Single channel DALI-2 + PUSH-DIM





#### **Features**

- Support DALI-2+PUSH dimming mode
- 10-level current output can be realized by DIP-switch
- Soft dimming and flicker-free at any brightness
- Dimming range 1~100%, output current accuracy 1%
- Standby power input<0.5W, meets the requirements of ErP certification
- High PF, high efficiency, low THD
- Screw-free and pressing type strain relief, supports thicker cables and is easier to install
- Independent input and output strain relief, stronger wiring
- Intelligent LED hot-plug protection function
- SELV and Class II design, suitable for use inside of the light
- Passed CE, DALI-2 and other certifications
- IP20 protection grade, indoor use
- Nominal life-time up to 100,000 h

#### **Interfaces**

- DALI-2(DALI-2 DT6)
- PUSH(PUSH-DIM)

#### **Functions**

- Support central emergency application (dimming normal in DC input)
- Support self-contained emergency application
- Protective features (short-circuit, overload, no-load, hot plug-in protection )

# Suitable for lights

- $\hbox{-}\, Suitable\, for \, lights\, with\, independent\, drivers\, such\, as$ downlights, spotlights, panel lights, etc
- Not suitable for lights with built-in drivers

### **Typical applications**

- LED indoor lighting
- LED office lighting
- LED commercial lighting



























# SPECIFICATIONS ( ( DA



- DALI-2 Dimmable Constant current LED Driver
- Support DALI dimming 1 to 100%
- Support PUSH dimming function
- Output Wattage: 41.8W Max

- Output voltage range of 6-42Vdc
- Output Current: 450 1100mA
- Flicker-free at any brightness,meeting the standard of flicker-free(IEEE 1789-2015)
- Application
  - LED indoor lighting
  - LED office lighting
  - LED architectural lighting
  - LED panel lamp lighting

# **General Specifications**

•					
Rated Input Voltage	200-240Vac,50/60Hz				
Operating Input Voltage Range	180-264Vac,50/60Hz				
Input Current	<0.3A @ 230Vac				
Input Power	47.3W				
Power Factor	>0.95 @ 230Vac/Full Load				
THD	<10% @ 230Vac/Full Load				
Efficiency (Typical)	86% @ 230Vac/Full Load				
Driver Type	Constant Current DALI-2				
Output Current	450mA ±3%, 475mA ±3%, 500mA ±3%, 525mA ±3%, 550mA ±3%, 600mA ±3%, 650mA ±3%, 700mA ±3%, 750mA ±3%, 800mA ±3%, 850mA ±3%, 900mA ±3%, 950mA ±3%, 1000mA ±3%, 1050mA ±3%, 1100mA ±3%. *Refer DIP switch Table for O/P current selection				
Output Voltage Range	6-42Vdc (6-40Vdc @ 1050mA, 6-38Vdc @ 1100mA)				
Output Power	41.8W				
Number of Output Channels	1 Channel				
Output Type	Class II				
Dimming Controller Type	DALI-2				
Ambient Operating Temperature Range	-10°C to 45°C				
Max. Case Temperature	90°C				
Input Surge Protection	2KV				
Protections	Input Over Current : Non Resettable (Fuse)				
	Output Short Circuit : Auto Recovery (HICCUP Mode)				
	Output Open Circuit : Auto Recovery (HICCUP Mode)				
	Output Overload : YES				
	Over Temperature : Auto Recovery (HICCUP Mode)				
Safety Standards	EN61347-1, EN61347-2-13, EN62384				
Flicker-free standard	IEEE1789				
Withstand Voltage	I/P-O/P:3750Vac, I/P DALI:500Vac				
Leakage Current	<0.7mA @ 240Vac				
Isolation resistance	I/P-O/P:100MΩ / 500Vdc / 25°C / 70% RH				
Life	50,000 Hours @ Tc 80°C				
Approvals / Class	SELV Equivalent				
Warranty	3 Years				
Weight	0.170 Kg				
1					
Note : Suitable for Indoor application only					

Fulham extends a limited warranty only to the original purchaser or to the first user for a period of 03 years @ Tc 80°C from the date of manufacture when properly installed and operated under normal conditions of use. For complete terms and conditions, please reference the Fulham Product Catalog (www.fulham.com). Due to a program of continuous improvement, Fulham reserves the right to make modifications or variations in design or construction to the equipment described. © Fulham Company Limited, All Rights Reserved.



**SPECIFICATIONS** 



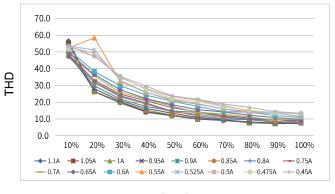
# **DIP Switch Chart:**

Switching selection sheet							
Pin(w)	Output			Switch			
typ.	Prated(w)	Irated(mA)	Voltage(Vdc)	1	2	3	4
21.4	18.90	450	6-42	ON	ON	ON	ON
22.5	19.95	475	6-42	_	ON	ON	ON
23.6	21.00	500	6-42	ON	_	ON	ON
24.8	22.05	525	6-42	_	-	ON	ON
25.9	23.10	550	6-42	ON	ON	-	ON
28.2	25.20	600	6-42	-	ON	-	ON
30.6	27.30	650	6-42	ON	_	_	ON
32.9	29.40	700	6-42	-	-	-	ON
35.2	31.50	750	6-42	ON	ON	ON	_
37.6	33.60	800	6-42	-	ON	ON	_
39.9	35.70	850	6-42	ON	-	ON	-
42.3	37.80	900	6-42	-	-	ON	-
44.7	39.90	950	6-42	ON	ON	-	_
47.1	42.00	1000	6-42	-	ON	-	_
47.3	42.00	1050	6-40	ON	_	_	_
47.3	41.80	1100★	6-38	_		_	_
Before use, always check dipswitch settings!							

Remark: ★ this current is factory default.

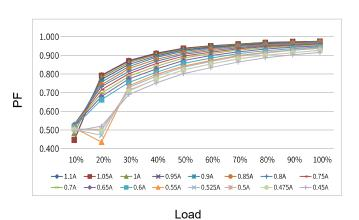
- this Switch is off.

#### THD vs. Load

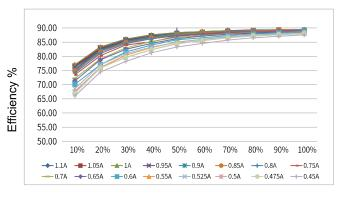


Load

#### Power factor vs. Load

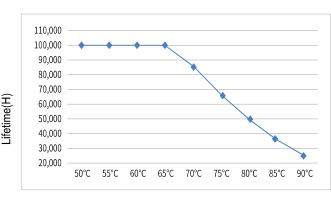


# Efficiency vs. Load



Load

# Lifetime vs. case temperature



case temperature(Tc)

Fulham extends a limited warranty only to the original purchaser or to the first user for a period of <u>03 years @ Tc 80°C</u> from the date of manufacture when properly installed and operated under normal conditions of use. For complete terms and conditions, please reference the Fulham Product Catalog (www.fulham.com). Due to a program of continuous improvement, Fulham reserves the right to make modifications or variations in design or construction to the equipment described. © Fulham Company Limited, All Rights Reserved.

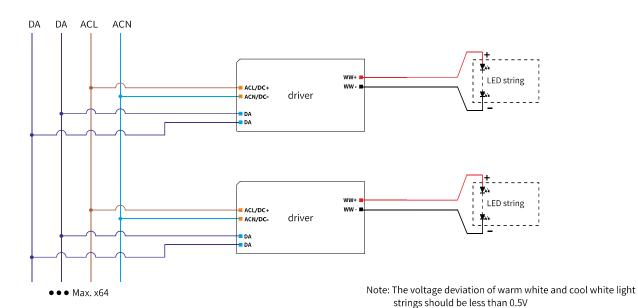


**SPECIFICATIONS** 



### **DALI** dimming application

Wiring diagram



#### **Activating DALI control mode**

- After installation according to the wiring diagram of DALI control application, the driver will automatically switch to the DALI control mode after receiving any DALI command.

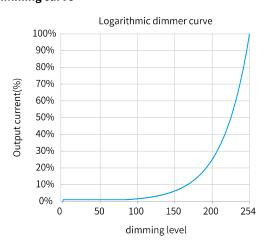
### Remarks:

- Standard DALI control line voltage range:9.5V to 22.5V ,type 16V.
- The two DALI control lines polarity-reversible.
- Max. 64 DALI drivers per DALI control line.
- The maximum distance length of the DALI control line is 300m at  $2\times1.5 mm^2.$
- DALI bus can be wired together with any mains voltage cables, but separate wiring is recommended.

### Wiring distance vs cable size

Cable size	Distance
2×0.50mm <sup>2</sup>	max.100m
2×0.75mm²	max.150m
2×1.00mm²	max.200m
≥2×1.50mm²	max.300m

### **Dimming curve**



**Remarks:** The dimming curve can be selected by DALI configuration. The default is logarithmic dimming curve.

Fulham extends a limited warranty only to the original purchaser or to the first user for a period of 03 years @ Tc 80°C from the date of manufacture when properly installed and operated under normal conditions of use. For complete terms and conditions, please reference the Fulham Product Catalog (www.fulham.com). Due to a program of continuous improvement, Fulham reserves the right to make modifications or variations in design or construction to the equipment described. © Fulham Company Limited, All Rights Reserved.

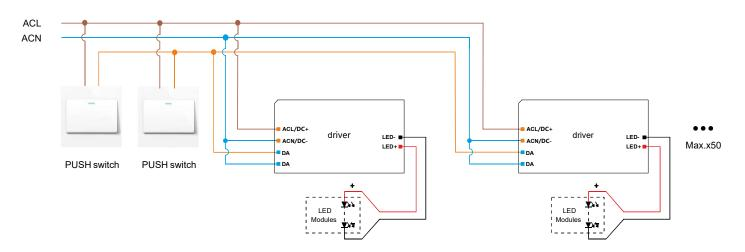


**SPECIFICATIONS** 



#### **PUSH dimming application**

Wiring diagram



#### **Activating PUSH control mode**

- After installation according to the wiring diagram of PUSH dimming application, short press the PUSH switch 3 times within 3 seconds, the driver will automatically switch to PUSH dimming mode.

#### Remarks:

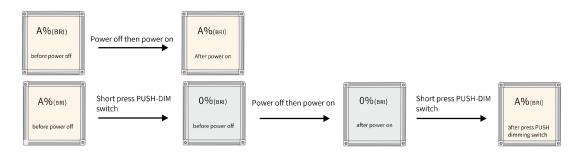
Max.50driversperPUSHcontrolline.

Turn on or turn off: short press push switch for 0.2-1s.

Dimming: long press push switch for 1-5s.

#### Power on status:

- After power on, the light state will be the same as the last dimming level.
- If the light is on before the power is turned on, after turning the power back on, the brightness will be the same as the last time.
- If the light is off before the power is turned off, the light will be turned off after the power is turned back on. You need to press the PUSH-DIM dimming switch for a short time to turn on the light. The brightness after lighting will be the same as the last time.



# Multiple lights synchronize control operation

method 1: Step 1:long press the PUSH-DIM switch, confirm each light is on.

Step 2:short press the PUSH-DIM switch, confirm each light is off.

Step 3:long press the PUSH-DIM switch, confirm each light is from darkest to brightest and all the lights are synchronous.

method 2: - Long press the PUSH-DIM dimming switch for more than 15s, all drivers will output 100% brightness.

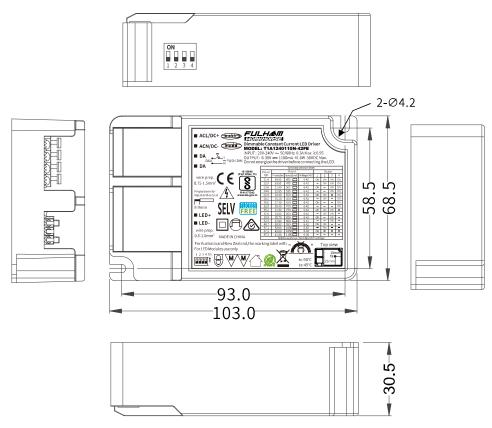
Fulham extends a limited warranty only to the original purchaser or to the first user for a period of 03 years @ Tc 80°C from the date of manufacture when properly installed and operated under normal conditions of use. For complete terms and conditions, please reference the Fulham Product Catalog (www.fulham.com). Due to a program of continuous improvement, Fulham reserves the right to make modifications or variations in design or construction to the equipment described. © Fulham Company Limited, All Rights Reserved.



**SPECIFICATIONS** 



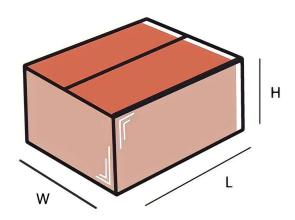
#### **Mechanical Data:**



Note: All Dimensions are in mm.

Unit : mm Tolerance=±0.5mm

#### **Packaging**



#### Master carton

OUTER DIMENSION							
L		W		Н			
490mm		340mm		165mm			
Net Weight		Gross Weight	Q	UANTITY			
7.63 kg		8.68 kg	kg 48 pc.				

Fulham extends a limited warranty only to the original purchaser or to the first user for a period of <u>03 years @ Tc 80°C</u> from the date of manufacture when properly installed and operated under normal conditions of use. For complete terms and conditions, please reference the Fulham Product Catalog (www.fulham.com). Due to a program of continuous improvement, Fulham reserves the right to make modifications or variations in design or construction to the equipment described. © Fulham Company Limited, All Rights Reserved.