







#### **Features**

- Input and output non-isolated
- Support DALI-2+pushDIM dimming mode
- Suitable for emergency lighting acc. to EN 50172
- 16-level current output can be realized by DIP-switch
- Soft dimming and flicker-free at any brightness, meets the new requirements of ErP certification
- Using HPC patented technology, at any dimming level, the brightness of the luminaries is the same
- Dimming range 3~100%, output current accuracy 5%
- Standby power input < 0.5W, meets the requirements of ErP certification
- High PF, high efficiency, low THD
- Suitable for built-in use of Class I lamps
- Passed CE, DALI-2 certifications
- IP20 protection grade, indoor use
- Nominal life-time up to 100,000 h
- 5 Years warranty

#### **Interfaces**

- DALI-2(DALI-2 DT6)

#### **Functions**

- Support central emergency application (dimming normal in DC input)
- Support self-contained emergency application
- Protective features
   (short-circuit, no-load protection) overload protection)

## Suitable for lights

- Suitable for luminaries with built-in driver such as track light
- Not suitable for luminaries with external drivers

## **Typical applications**

- LED indoor lighting
- LED office lighting
- LED commercial lighting





















## **SPECIFICATIONS**



- Dimmable Constant Current LED Driver
- · Multiple current selection through dip switch.
- Output Current: 250- 800mA
- Flicker Free: O/P Ripple current < 10%
- Output Wattage : 100W Max
- Output voltage range of 54-125/133/ 142/153/166/181/200VDC
- Linear CRCA Cabinet
- Suitable For Dry Locations
- Application:
- Suitable for Linear fixture for Office, Education, Storage area and Retail

## **General Specifications**

Rated Input Voltage	200-240VAC,200-240VDC,0/50/60Hz				
Operating Input Voltage Range	180-264VAC,180-264VDC				
Input Current	≤0.53 (Rated input voltage)				
Input Power	107W				
Power Factor	PF≥0.95 (230V AC & Full load),DF>0.98 (230V AC & Full load)				
THD	≤7% (230V AC & Full Load)				
Efficiency (Typical)	≥93%(230V AC & Full Load)				
Driver Type	Constant Current DALI-2				
Output Current	250mA,275mA,300mA,325mA,350mA,375mA,400mA,425mA,450mA,500mA @54-200VDC,				
	550mA@54-181VDC,600mA@54-166VDC,650mA@54-153VDC,700mA@54-142VDC,				
	750mA@54-133VDC,800mA@54-125VDC ± 5% * Refer DIP switch Table for O/P current selection.				
Output Voltage Range	54-125/133/142/153/166/181/200Vdc				
No Load Output Volatge	320VDC				
Output Power	100W Max				
Number of Output Channels	1 Channel				
Class	Class I				
Dimming Controller Type/Dimming Range	DALI 2.0,3%-100%				
Ambient Operating Temperature Range	-20°C to 50°C				
Max. Case Temperature	90°C				
Input Surge Protection	2KV/2KV				
Protections	Input Over Current : Non Resettable (Fuse)				
	Output Short Circuit : Auto Recovery (HICCUP Mode)				
	Output Open Circuit : Auto Recovery (HICCUP Mode)				
	Output Overload : YES				
	Over Temperature : Auto Recovery (HICCUP Mode)				
Certification and Standards	EN61347-1, EN61347-2-13, En62384				
	EN55015, EN61000-3-2, EN61000-3-3, EN61000-4-2,3,4,5,6,8,11, EN61547				
	This case (a. ( ( ) A. ( ) ) This case (a. ( ) A. ( ) ) This case (a. ( ) A. ( ) )				
	EN62386-101(DALI-2), EN62386-102(DALI-2),, EN62386-207(DALI-2)				
	EN62386-101(DALI-2), EN62386-102(DALI-2),, EN62386-207(DALI-2) IEC 62386-101, IEC 62386-102, IEC 62386-107				
Withstand Voltage					
Withstand Voltage Leakage Current	IEC 62386-101, IEC 62386-102, IEC 62386-107				
	IEC 62386-101, IEC 62386-102, IEC 62386-107 I/P-FG:1750Vac, I/P DALI:1500Vac				
Leakage Current	IEC 62386-101, IEC 62386-102, IEC 62386-107  I/P-FG:1750Vac, I/P DALI:1500Vac  <0.7mA @ 240Vac				
Leakage Current Isolation resistance	IEC 62386-101, IEC 62386-102, IEC 62386-107  I/P-FG:1750Vac, I/P DALI:1500Vac  <0.7mA @ 240Vac  I/P-O/P:100MΩ / 500Vdc / 25°C / 70% RH				
Leakage Current Isolation resistance Life	IEC 62386-101, IEC 62386-102, IEC 62386-107  I/P-FG:1750Vac, I/P DALI:1500Vac  <0.7mA @ 240Vac  I/P-O/P:100MΩ / 500Vdc / 25°C / 70% RH  50,000 Hours @ 80°C				
Leakage Current Isolation resistance Life Approvals / Class	IEC 62386-101, IEC 62386-102, IEC 62386-107  I/P-FG:1750Vac, I/P DALI:1500Vac  <0.7mA @ 240Vac  I/P-O/P:100MΩ / 500Vdc / 25°C / 70% RH  50,000 Hours @ 80°C  SELV Equivalent				
Leakage Current Isolation resistance Life Approvals / Class Warranty	IEC 62386-101, IEC 62386-102, IEC 62386-107  I/P-FG:1750Vac, I/P DALI:1500Vac  <0.7mA @ 240Vac  I/P-O/P:100MΩ / 500Vdc / 25°C / 70% RH  50,000 Hours @ 80°C  SELV Equivalent  5 Years				

Fulham extends a limited warranty only to the original purchaser or to the first user for a period of <u>05 years @ Tc 80°C</u> from the date of manufacture when properly installed and operated under normal conditions of use. For complete terms and conditions, please reference the Fulham Product Catalog (www.fulham.com). Due to a program of continuous improvement, Fulham reserves the right to make modifications or variations in design or construction to the equipment described. © Fulham Company Limited, All Rights Reserved.



**SPECIFICATIONS** 



## **DIP-switch & output current**

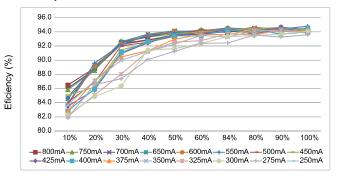
Pin(w)	Output			_	_		
typ.	Prated(w)	Irated(mA)	Voltage(Vdc)	1	2	3	4
53.76	50.00	250 🗔	54-200	ON	ON	ON	ON
59.14	55.00	275 🗔	54-200	_	ON	ON	ON
64.52	60.00	300 🗔	54-200	ON	_	ON	ON
69.89	65.00	325 🗔	54-200	-	_	ON	ON
75.27	70.00	350	54-200	ON	ON	_	ON
80.65	75.00	375 🗔	54-200	_	ON	_	ON
85.56	80.00	400 🗔	54-200	ON	_	_	ON
90.91	85.00	425	54-200	_	_	_	ON
96.26	90.00	450 🗔	54-200	ON	ON	ON	-
107.0	100.0	500 🗔	54-200	_	ON	ON	-
106.5	99.55	550 🔲	54-181	ON	_	ON	-
106.5	99.60	600 🗔	54-166	_	_	ON	-
106.4	99.45	650 🗔	54-153	ON	ON	_	_
106.3	99.40	700 🗔	54-142	-	ON	_	-
106.7	99.75	750 🔙	54-133	ON	_	_	-
107.0	100.0	800	54-125	_	_	_	_

Remark: This current is factory default.

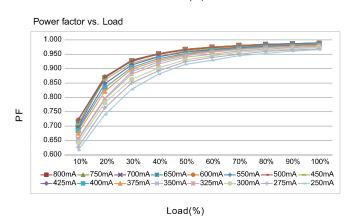
This Switch is off.

#### **Electrical values**

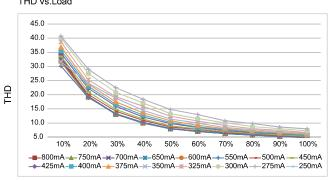
#### Efficiency vs. Load



Load(%)

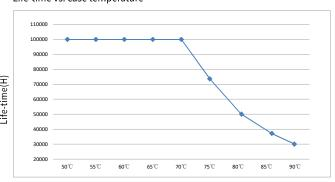


THD vs.Load



Load(%)

## Life-time vs. case temperature



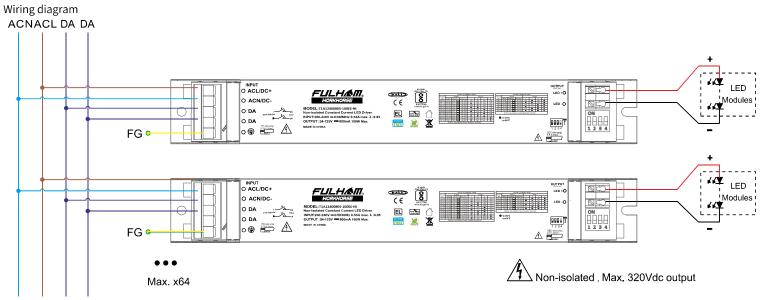
Case temperature(Tc)



**SPECIFICATIONS** 







## **Activating DALI control mode**

- After installation according to the wiring diagram of DALI control application, the driver will automatically switch to the DALI control mode after receiving any DALI command.

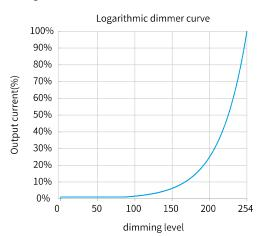
### Remarks:

- Standard DALI control line voltage range: 9.5V to 22.5V, type 16V.
- The two DALI control lines polarity-reversible.
- Max. 64 DALI drivers per DALI control line.
- The maximum distance length of the DALI control line is 300m at  $2 \times 1.5$ mm<sup>2</sup>.
- DALI bus can be wired together with any mains voltage cables, but separate wiring is recommended.

#### Wiring distance vs cable size

Cable size	Distance
2×0.50mm²	max.100m
2×0.75mm²	max.150m
2×1.00mm²	max.200m
≥2×1.50mm²	max.300m

## **Dimming curve**



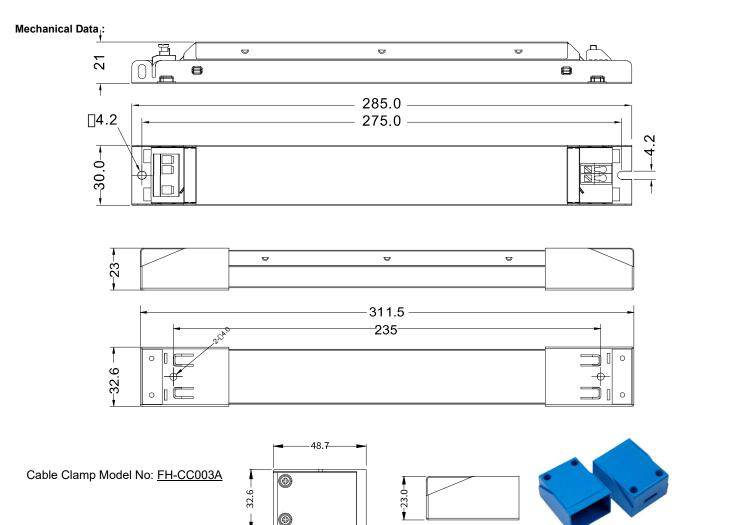
**Remarks:** The dimming curve can be selected by DALI configuration. The default is logarithmic dimming curve.

Fulham extends a limited warranty only to the original purchaser or to the first user for a period of <u>05 years @ Tc 80°C</u> from the date of manufacture when properly installed and operated under normal conditions of use. For complete terms and conditions, please reference the Fulham Product Catalog (www.fulham.com). Due to a program of continuous improvement, Fulham reserves the right to make modifications or variations in design or construction to the equipment described. © Fulham Company Limited, All Rights Reserved.



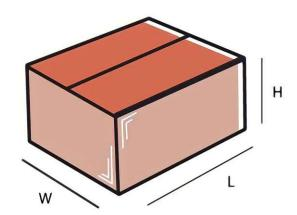
**SPECIFICATIONS** 





## **Packaging**

Note: All Dimensions are in mm.



#### Master carton

OUTER DIMENSION						
L		W		Н		
355mm		285m	m	170mm		
Net Weight		Gross Weight	Q	QUANTITY		
8.02 Kg		9.32 Kg		35 Pcs		

**Installation Instructions:** 

Connect Wires as per details given on the Driver Screen. Keep proper ventilation around the LED Driver and do not stack any object on it. Also a 10-15 cm clearance must be kept when the adjacent device is a heat source. Do not exceed the declared Hot spot temperature(Tc max) under any circumstances.

Fulham extends a limited warranty only to the original purchaser or to the first user for a period of <u>05 years @ Tc 80°C</u> from the date of manufacture when properly installed and operated under normal conditions of use. For complete terms and conditions, please reference the Fulham Product Catalog (www.fulham.com). Due to a program of continuous improvement, Fulham reserves the right to make modifications or variations in design or construction to the equipment described. © Fulham Company Limited, All Rights Reserved.

Tolerance=±0.5mm