

T12401050-38CB-R SPECIFICATIONS



- Constant Current LED Driver
- Output Wattage: 38W
- Input Voltage: 240VAC, 50/60Hz
- Output Current: 1050mA±8%

General Specifications

- Wired; PC Enclosure
- Output voltage range of 28-36VDC
 - Dry and Damp Locations
 - SELV Equivalent
- Under Voltage Protection
- Over Voltage Protection
- 440Vac Protection

Rated Input Voltage	240VAC ±15%, 50/60Hz				
Operating Input Voltage Range	110VAC~320VAC, 50/60Hz				
Input Current	0.47 A Max.				
Input Power	47W Max.				
Power Factor	0.96				
THD	<10% across load range specified				
Efficiency	>86% across load range specified				
Driver Type	Constant Current				
Output Current	1050mA ±8%				
Output Voltage Range	28-36VDC				
Output Power	38W				
Number of Output Channels	1 Channel				
Dimming Controller Type/Dimming Range	NA				
RFI/EMI	NA				
Output Type	Class II (IEC 61140), SELV Equivalent				
Ambient Operating Temperature Range	-10°C to 50°C				
Max. Case Temperature	75°C				
Input Surge Protection	Line-Neutral 4kV				
Protections	Input Over Current	: NON-Resettable			
	Input Over Voltage	: CUTOFF @ Vin>325±5Vac; AUTORECOVERY @ Vin = 300-315VA0 : Immunity - 320Vac for 48 hours & 440Vac for 8 hours			
	Input Under Voltage	: CUTOFF @ Vin <95±5Vac; AUTORECOVERY @ Vin = 100-110VAC			
	Output Short Circuit	: Auto recovery			
	Output Open Circuit	: Auto recovery			
	Output to ground shor	Output to ground short : YES			
	Output Overload	:YES			
	Over Temperature	: NA			
Service Life	50,000 hours @ Tc Max				
Approvals / Class	Dry and Damp Locations				
Warranty	3 years				
Weight	0.240Kg				

Fulham extends a limited warranty only to the original purchaser or to the first user for a period of <u>3 years @ Tc 75°C</u> from the date of manufacture when properly installed and operated under normal conditions of use. For complete terms and conditions, please reference the Fulham Product Catalog (www.fulham.com). Due to a program of continuous improvement, Fulham reserves the right to make modifications or variations in design or construction to the equipment described. © Fulham Company Limited, All Rights Reserved.



T12401050-38CB-R **SPECIFICATIONS**

Figure 2

6.1

6.0

6.0

5.9

5.8

5.8

5.7

30.00

THD% 5.9

IP 67 **SELV Equivalent**

38.00

THD

THD VS OUTPUT POWER

34.00

Output Power (W)

Figure 1

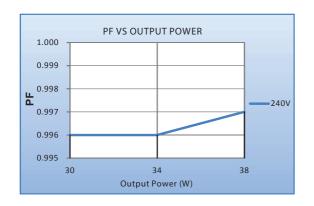
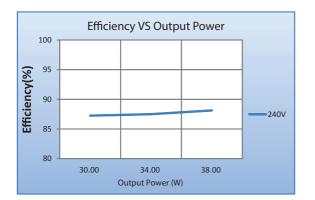


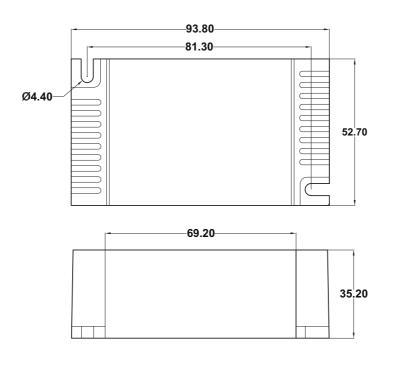
Figure 3



Fulham extends a limited warranty only to the original purchaser or to the first user for a period of 3 years @ Tc 75°C from the date of manufacture when properly installed and operated under normal conditions of use. For complete terms and conditions, please reference the Fulham Product Catalog (www.fulham.com). Due to a program of continuous improvement, Fulham reserves the right to make modifications or variations in design or construction to the equipment described. © Fulham Company Limited, All Rights Reserved. 2019-11-02 REV D



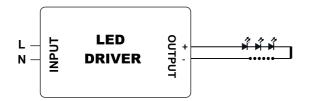
Mechanical Data



Note : All Dimensions are in mm.

Tolerance=±0.5mm

Wiring Diagrams



INPUT SIDE	LENGTH	OUTPUT SIDE	LENGTH
BLACK	300 mm	RED	300 mm
WHITE	300 mm	BLUE	300 mm
		Output wire with Terminal: N. A.	

Fulham extends a limited warranty only to the original purchaser or to the first user for a period of <u>3 years @ Tc 75°C</u> from the date of manufacture when properly installed and operated under normal conditions of use. For complete terms and conditions, please reference the Fulham Product Catalog (www.fulham.com). Due to a program of continuous improvement, Fulham reserves the right to make modifications or variations in design or construction to the equipment described. © Fulham Company Limited, All Rights Reserved. 2019-11-02 REV D