

T12400800-30C-R

SPECIFICATIONS



Constant Current LED Driver

• Output Wattage: 30W

• Input Voltage: 240±15%, 50Hz

• Output Current: 800mA ±8%

· PC enclosure with Wires

Output voltage range of 24-37VDC

Dry and Damp Locations

Surge Immunity 4KV

General	Specifi	cations
---------	---------	---------

100-320VAC, 50 Hz 0.19 A Max. 37W Max. >0.95 <10% >85%	
37W Max. >0.95 <10% >85%	
>0.95 <10% >85%	
<10% >85%	
>85%	
Isolated SELV Equivalent	
Isolated, SELV Equivalent	
800mA ±8%	
24-37Vdc	
45Vdc	
30Watt	
1 Channel	
NA	
NA	
Constant Current	
-10°C to 50°C	
75°C	
Line - Neutral 4KV DM	
Input Over Current : NON-Resettable	
Input Over Voltage : 320VAC Operation for 48Hrs, 360VAC Operation for 2Hrs	
Input Under Voltage : NA	
Output Short Circuit : Auto Recovery (HICCUP Mode)	
Output Open Circuit : Auto Recovery (HICCUP Mode)	
Output to Ground short: YES	
Output Overload : YES	
Over Temperature : NA	
50,000 hours @ Tc Max	
SELV Equivalent, Dry and Damp Locations	
03 YEARS	
0.23KG	

Fulham extends a limited warranty only to the original purchaser or to the first user for a period of 3 years @ Tc 75°C from the date of manufacture when properly installed and operated under normal conditions of use. For complete terms and conditions, please reference the Fulham Product Catalog (www.fulham.com). Due to a program of continuous improvement, Fulham reserves the right to make modifications or variations in design or construction to the equipment described. © Fulham Company Limited, All Rights Reserved.

Note: The usage of a compatible SPD is mandatory for outdoor application.

Recommended Fulham SPD - SPD1230S5A5K54



T12400800-30C-R

SPECIFICATIONS



Figure 1

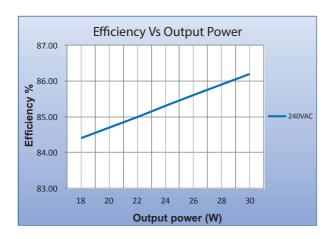


Figure 2

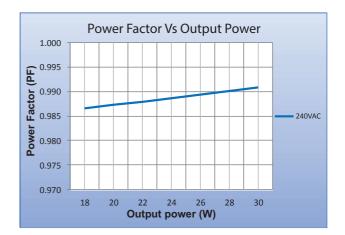


Figure 3

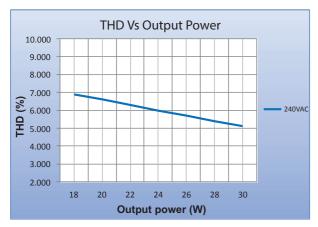


Figure 4

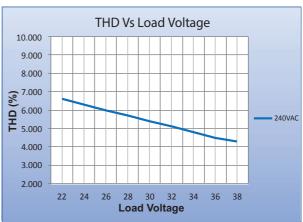
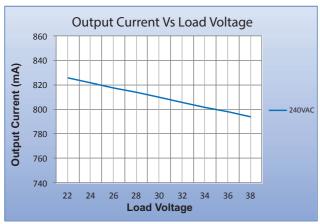


Figure 5



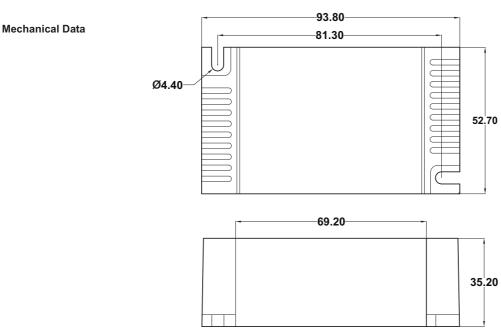
Fulham extends a limited warranty only to the original purchaser or to the first user for a period of 3 years @ Tc 75°C from the date of manufacture when properly installed and operated under normal conditions of use. For complete terms and conditions, please reference the Fulham Product Catalog (www.fulham.com). Due to a program of continuous improvement, Fulham reserves the right to make modifications or variations in design or construction to the equipment described. © Fulham Company Limited, All Rights Reserved.



T12400800-30C-R



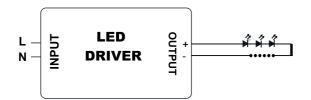
SPECIFICATIONS



Note: All Dimensions are in mm.

Tolerance=±0.5mm

Wiring Diagrams



INPUT SIDE	LENGTH
BLACK	300 mm
WHITE	300 mm

OUTPUT SIDE	LENGTH
RED	300 mm
BLUE	300 mm

Installation Instructions:

Connect Wires as per details given on the Driver Screen. Keep proper ventilation around the LED Driver and do not stack any object on it. Also a 10-15 cm clearance must be kept when the adjacent device is a heat source. Do not exceed the declared Hot spot temperature(Tc max) under any circumstances.