

T12400650-23CB

SPECIFICATIONS



Constant Current LED Driver

Output Wattage: 23W

Input Voltage: 240±15%, 50Hz

Output Current: 650mA ±8%

- PC enclosure with Wire Connector
- Output voltage range of 24-36VDC
- Suitable For Dry and Damp Locations
- Surge Immunity 4KV

- · 440Vac application @ 8Hrs
- OVP and UVP Cut-off
- IP 65

General Specifications

Rated Input Voltage	240VAC ±15%, 50 Hz	
Operating Input Voltage Range	100-320VAC, 50 Hz	
Input Current	0.15 A Max.	
Input Power	30W Max.	
Power Factor	>0.95	
THD	<10%	
Efficiency	>85%	
Driver Type	Isolated	
Output Current	650mA ±8%	
Output Voltage Range	24-36Vdc	
No Load Output Voltage	45Vdc Max.	
Output Power	23Watt	
Number of Output Channels	1 Channel	
Stand By Time	NA	
Dimming Controller Type/Dimming Range	NA	
Output Type	Constant Current	
Ambient Operating Temperature Range	-10°C to 50°C	
Max. Case Temperature	75°C	
Input Surge Protection	Line - Neutral 4kV DM	
Protections	Input Over Current : NON-Resettable	
	Input Over Voltage : Shutdown @ >325Vac, Auto recovery @ 300-315Vac,	
	440Vac for 8 hours @ 50°C, 320Vac for 48 hours @ 50°C	
	Input Under Voltage : Shutdown <100Vac, Auto recovery 100Vac to 110Vac	
	Output Short Circuit : Auto Recovery (HICCUP Mode)	
	Output Open Circuit : Auto Recovery (HICCUP Mode)	
	Output to Ground short: YES	
	Output Overload : YES	
	Over Temperature : NA	
Service Life	50,000 hours @ Tc Max	
Approvals / Class	SELV Equivalent ; IP 65 ; Dry and Damp Locations	
Warranty	03 YEARS	
Weight	0.23KG	

Note : The usage of a compatible SPD is mandatory for outdoor application.

Recommended Fulham SPD - SPD1230S5A5K54



T12400650-23CB SPECIFICATIONS



Figure 1

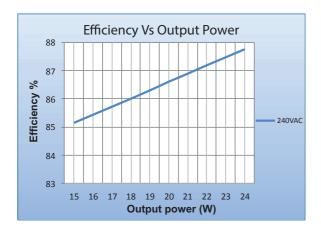


Figure 2

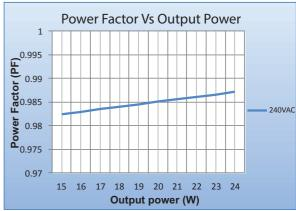


Figure 3

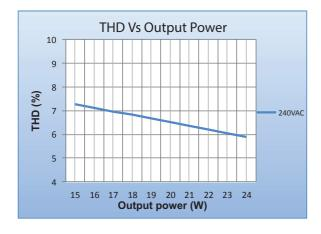


Figure 4

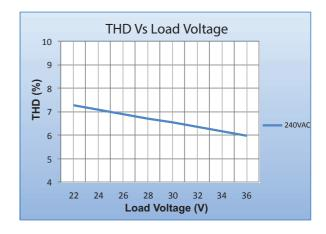
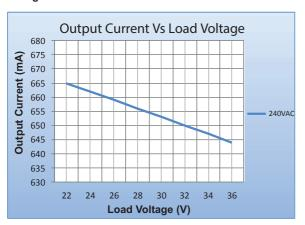


Figure 5



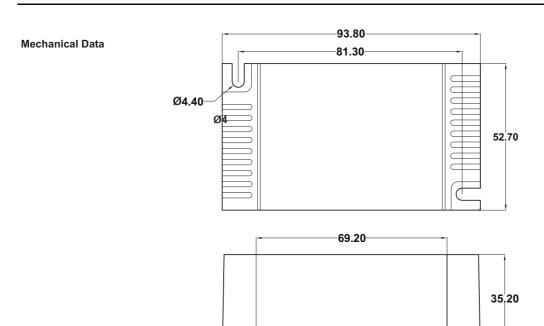
Fulham extends a limited warranty only to the original purchaser or to the first user for a period of <u>03 years @ Tc 75°C</u> from the date of manufacture when properly installed and operated under normal conditions of use. For complete terms and conditions, please reference the Fulham Product Catalog (www.fulham.com). Due to a program of continuous improvement, Fulham reserves the right to make modifications or variations in design or construction to the equipment described. © Fulham Company Limited, All Rights Reserved.



T12400650-23CB

SELV Eqivalent

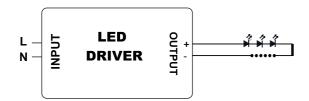
SPECIFICATIONS



Note: All Dimensions are in mm.

Tolerance=±0.5mm

Wiring Diagrams



INPUT SIDE	LENGTH
BLACK	300 mm
WHITE	300 mm

OUTPUT SIDE	LENGTH		
WHITE	200mm±10mm		
GREY	200mm±10mm		
Output wire with Connector			

Installation Instructions:

Connect Wires as per details given on the Driver Screen. Keep proper ventilation around the LED Driver and do not stack any object on it. Also a 10-15 cm clearance must be kept when the adjacent device is a heat source. Do not exceed the declared Hot spot temperature(Tc max) under any circumstances.

Fulham extends a limited warranty only to the original purchaser or to the first user for a period of <u>03 years @ Tc 75°C</u> from the date of manufacture when properly installed and operated under normal conditions of use. For complete terms and conditions, please reference the Fulham Product Catalog (www.fulham.com). Due to a program of continuous improvement, Fulham reserves the right to make modifications or variations in design or construction to the equipment described. © Fulham Company Limited, All Rights Reserved.