

T12400610-22E10

SPECIFICATIONS



Constant Current LED Driver

Output Wattage: 22W

Nominal Input Voltage: 240Vac, 50Hz

• Output Current : 610mA ± 8%

- PC Cabinet
- Output voltage range of 18-36Vdc
- Suitable For Dry and Damp Locations
- Surge Immunity 4KV

General Specifications

Note: Suitable for Indoor application only

Rated Input Voltage	240Vac ±15% , 50 Hz		
Operating Input Voltage Range	100-277Vac, 50 Hz		
nput Current	0.27A Max @ 100Vac, 0.11 A Max @ 240Vac		
nput Power	26W Max (@ Rated I/P voltage at Max Load)		
Power Factor	0.97		
THD	<10% (@ Rated I/P voltage at Max Load)		
Efficiency	87% (@ 240Vac at Max Load)		
Driver Type	Constant Current		
Output Current	610mA ±8%		
Output Voltage Range	18-36Vdc		
Output Power	22W Max		
Number of Output Channels	1 Channel		
Output Type	Class II		
Ambient Operating Temperature Range	-25°C to 50°C		
Max. Case Temperature	70°C		
nput Surge Protection	L-N - 4KV		
Protections	Input Over Current : Non Resettable (Fuse)		
	Input Over Voltage : 320Vac Operation for 48Hrs, 360Vac Operation for 2Hrs		
	Input Under Voltage : NA		
	Output Short Circuit : Auto Recovery (HICCUP Mode)		
	Output Open Circuit : Auto Recovery (HICCUP Mode)		
	Output to Ground short : YES		
	Output Overload : YES		
	Over Temperature : NA		
Service Life	50,000 Hours @ Tc Max		
Approvals / Class	SELV Equivalent; Dry and Damp Locations		
	03 YEARS		
	0.160 KG		

Fulham extends a limited warranty only to the original purchaser or to the first user for a period of 03 years @ Tc 70°C from the date of manufacture when properly installed and operated under normal conditions of use. For complete terms and conditions, please reference the Fulham Product Catalog (www.fulham.com). Due to a program of continuous improvement, Fulham reserves the right to make modifications or variations in design or construction to the equipment described. © Fulham Company Limited, All Rights Reserved.



T12400610-22E10

SPECIFICATIONS



Figure 1

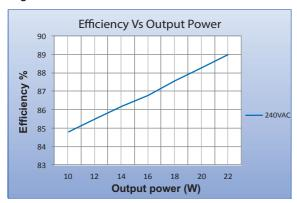


Figure 2

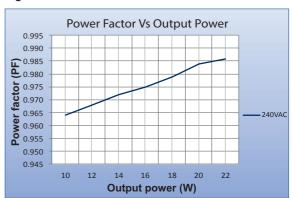


Figure 3

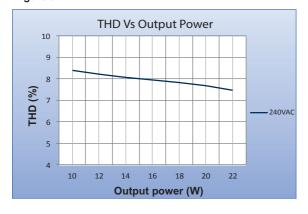


Figure 4

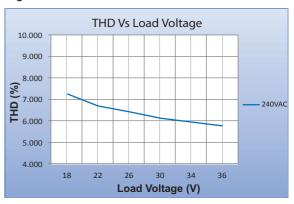
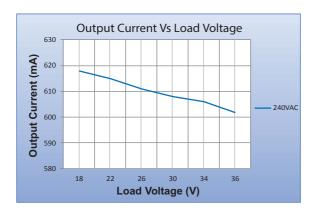


Figure 5



Fulham extends a limited warranty only to the original purchaser or to the first user for a period of 03 years @ Tc 70°C from the date of manufacture when properly installed and operated under normal conditions of use. For complete terms and conditions, please reference the Fulham Product Catalog (www.fulham.com). Due to a program of continuous improvement, Fulham reserves the right to make modifications or variations in design or construction to the equipment described. © Fulham Company Limited, All Rights Reserved.

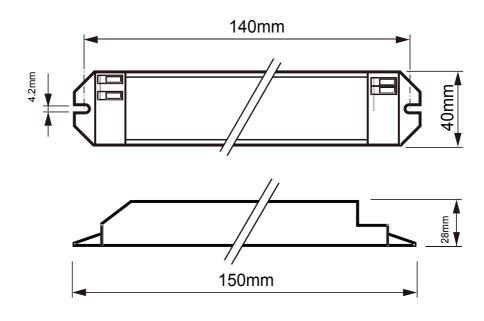


T12400610-22E10

SPECIFICATIONS



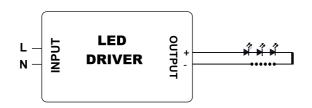
Mechanical Data



Note: All Dimensions are in mm.

Tolerance=±0.5mm

Wiring Diagrams



2 PIN	GREY	LINE
CONNECTOR	GREY	NEUTRAL

2 PIN	ORANGE	POSITIVE
CONNECTOR	GREY	NEGATIVE

Installation Instructions:

Connect Wires as per details given on the Driver Screen. Keep proper ventilation around the LED Driver and do not stack any object on it. Also a 10-15 cm clearance must be kept when the adjacent device is a heat source. Do not exceed the declared Hot spot temperature(Tc max) under any circumstances.

Fulham extends a limited warranty only to the original purchaser or to the first user for a period of 03 years @ Tc 70°C from the date of manufacture when properly installed and operated under normal conditions of use. For complete terms and conditions, please reference the Fulham Product Catalog (www.fulham.com). Due to a program of continuous improvement, Fulham reserves the right to make modifications or variations in design or construction to the equipment described. © Fulham Company Limited, All Rights Reserved.