

T12400350-15F. SPECIFICATIONS



Constant Current LED Driver

Output Wattage: 15W

Input Voltage: 240±10%Vac 50/60Hz

Output Current: 350mA ±7%

PC Enclosure

Output voltage range of 21-42Vdc

Suitable for Dry Locations

SELV Equivalent

Surge Immunity 3KV

Class II

General Specifications			
Rated Input Voltage	240Vac <u>+</u> 10%,50/60Hz		
Operating Input Voltage Range	100-300Vac,50/60Hz		
Input Current	0.10A Max.		
Input Power	18W Max.		
Power Factor	>0.95		
THD	<10%		
Efficiency	>85%		
Driver Type	Constant Current		
Output Current	350mA ±7%		
Output Voltage Range	21-42Vdc		
No Load Output Voltage	55Vdc Max		
Output Power	15W		
Number of Output Channels	1 Channel		
Dimming Controller Type/Dimming Range	NA		
Output Type	Suitable for Class II Fixture		
Ambient Operating Temperature Range	-10°C to 50°C		
Max. Case Temperature	65°C		
Sound Rating	NA		
Input Surge Protection	Line-Neutral 3kV As pe	r EN 61000-4-5	
Protections	Input Over Current	: NON-Resettable	
	Input Over Voltage	: 320Vac Operation for 48Hrs, 360Vac Operation for 2Hrs	
	Input Under Voltage	: NA	
	Output Short Circuit	: Auto Recovery (HICCUP Mode)	
	Output Open Circuit	: Auto Recovery (HICCUP Mode)	
	Output to Ground short	: YES	
	Output Overload	:YES	
	Over Temperature	: NA	
Service Life	30,000 hours @ Tc Max		
Approvals / Class	Suitable for Dry Locations		
Warranty	3 years		
Weight	0.08 Kg		
r			
Note : All Performance Specified at Rated Vol. Recommended to be used only for Inc.	•		



T12400350-15F. SPECIFICATIONS

Figure 1

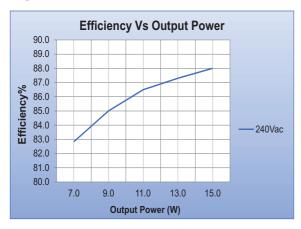


Figure 2

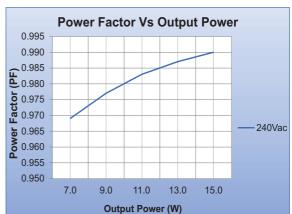


Figure 3



Figure 4

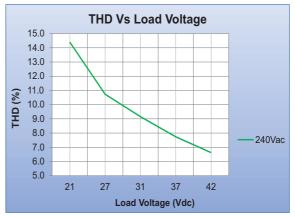
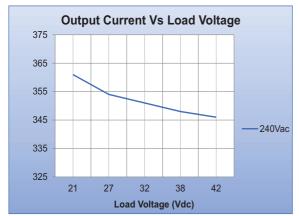


Figure 5



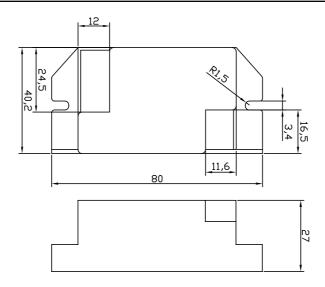
Fulham extends a limited warranty only to the original purchaser or to the first user for a period of 3 years @ Tc Max from the date of manufacture when properly installed and operated under normal conditions of use. For complete terms and conditions, please reference the Fulham Product Catalog (www.fulham.com). Due to a program of continuous improvement, Fulham reserves the right to make modifications or variations in design or construction to the equipment described. © Fulham Company Limited, All Rights Reserved.



T12400350-15F. SPECIFICATIONS







Product Image



Note: All Dimensions are in mm.

Tolerance=±0.5mm

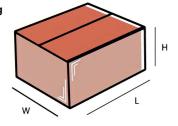
Wiring Diagrams



INPUT 2 PIN	WHITE	LINE
CONNECTOR	WHITE	NEUTRAL

OUTPUT 2 PIN	GREY	NEGATIVE
CONNECTOR	GREY	POSITIVE

Packaging



Master carton

OUTER DIMENSION					
L		W		Н	
(230mm)		(160mm)		(140mm)	
Net Weight	Gross Weight		QUANTITY		
(5.5 kg)	(6 kg)		60 pc.		

Installation Instructions:

Connect Wires as per details given on the Driver Screen. Keep proper ventilation around the LED Driver and do not stack any object on it. Also a 10-15 cm clearance must be kept when the adjacent device is a heat source. Do not exceed the declared Hot spot temperature(Tc max) under any circumstances.

Fulham extends a limited warranty only to the original purchaser or to the first user for a period of 3 years @ Tc Max from the date of manufacture when properly installed and operated under normal conditions of use. For complete terms and conditions, please reference the Fulham Product Catalog (www.fulham.com). Due to a program of continuous improvement, Fulham reserves the right to make modifications or variations in design or construction to the equipment described. © Fulham Company Limited, All Rights Reserved.