

T1048040S-17AE

SPECIFICATIONS



- Non-Dimmable Constant Current DC-DC
- Suitable for Input supply 48Vdc.
- Multiple current selection through dip switch.
- Output Current: 150 400mA

- Output Wattage: 17W Max
- · Output voltage range of 12-42Vdc
- Flicker Free: O/P Ripple current < 10%
- Compact form factor

- To be used with track housing
- Application
 - track lights

General Specifications

Rated Input Voltage	48Vdc (+/-0.5V)				
Operating Input Voltage Range	48Vdc				
Input Current	<0.39 @ 48Vdc				
Input Power	19W				
Efficiency (Typical)	92%				
Driver Type	Constant Current Non-Dimmable				
Output Current	100mA ±5%, 175mA ±5%, 200mA ±5%, 225mA ±5%, 250mA ±5%, 300mA ±5%, 350mA ±5%, 400mA ±5				
	*Refer DIP switch Table for O/P current selection				
Output Voltage Range	12-42Vdc				
Output Power	17W				
Number of Output Channels	1 Channel				
Output Type	Class II				
Dimming Controller Type	NA				
Ambient Operating Temperature Range	-20°C to 50°C				
Max. Case Temperature	NA (Ambient operating temperature should not exceed specified limits)				
Protections	Output Short Circuit : Auto Recovery (HICCUP Mode)				
	Output Open Circuit : Auto Recovery (HICCUP Mode)				
	Output Overload : YES				
certifications	CE, RoHS, EN61347-1, EN61347-2-11, EN55015, EN61000-4-2				
Life	50,000 Hours @40°C Ta				
Warranty	5 Years				
Weight	0.008 Kg				

Note: Suitable for indoor application only

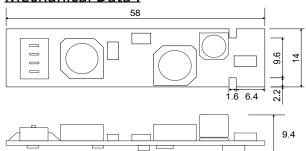
when the driver is used with the luminare, the EMC of the whole luminare needs to be tested.


DIP Switch Chart:

Output			1	2	3	4
Prated(W)	Irated (mA)	Voltage (Vdc)	'	2	3	4
16.80	400	12-42		ON		ON
14.70	350	12-42				ON
12.60	300	12-42		ON	ON	
10.50	250	12-42			ON	
9.45	225	12-42	ON	ON		
8.40	200	12-42		ON		
7.35	175	12-42	ON			
6.30	150	12-42				

Remark: -- this Switch is off.

Mechanical Data:





Note : All Dimensions are in mm.

Tolerance=±0.5mm

Fulham extends a limited warranty only to the original purchaser or to the first user for a period of <u>05 years @ Ta 40°C</u> from the date of manufacture when properly installed and operated under normal conditions of use. For complete terms and conditions, please reference the Fulham Product Catalog (www.fulham.com). Due to a program of continuous improvement, Fulham reserves the right to make modifications or variations in design or construction to the equipment described. © Fulham Company Limited, All Rights Reserved.

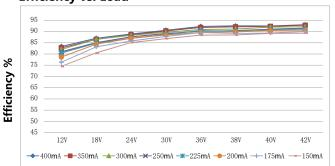


T1048040S-17AE

SPECIFICATIONS

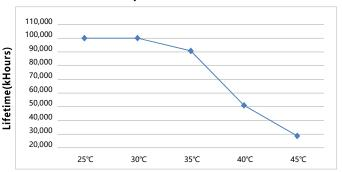






Load

Lifetime vs. case temperature



case temperature

Installation note

LED Hotplug-in

- Hot plug-in is not supported due to residual output voltage of > 0 V.
- If a LED load is connected the device has to be restarted.
- Restart can be achieved by re-powering the driver or executing a on/off command (action) through the control interface (DALI).

Wiringguidelines

- All connections must be kept as short as possible to ensure good EMI behaviour.
- Max. lenght of output wires is 0.5 m.
- Incorrect wiring can damage LED modules.

Installation requirements

- The driver should be installed in adry, acid-free, oil-free, fat-free environment
- The installation ambient temperature of the drive shall not exceed the value of Ta at any time.
- Please be careful not to damage the electronics during assembly .
- All electronic components shall not be squeezed after assembly

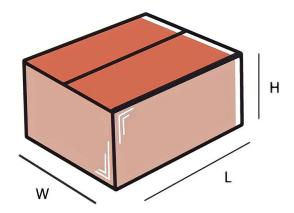
Mounting screw specifications and torque

- Max. torque at the clamping screw: 0.5 Nm / M4

ReplaceLED module

- 1. Mains off
- 2. Remove LED module
- 3. Wait for 5 seconds
- 4. Connect LED module again

Packaging



Master carton

OUTER DIMENSION							
L	L			Н			
465 mm		325 mm		270 mm			
Net Weight	,	Gross Weight QUA		UANTITY			
8.5 kg		10.0 kg	1000 pc.				

Installation Instructions:

Connect Wires as per details given on the Driver Screen. Keep proper ventilation around the LED Driver and do not stack any object on it. Also a 10-15 cm clearance must be kept when the adjacent device is a heat source. Do not exceed the declared Hot spot temperature(Tc max) under any circumstances.

Fulham extends a limited warranty only to the original purchaser or to the first user for a period of 05 years @ Ta 40°C from the date of manufacture when properly installed and operated under normal conditions of use. For complete terms and conditions, please reference the Fulham Product Catalog (www.fulham.com). Due to a program of continuous improvement, Fulham reserves the right to make modifications or variations in design or construction to the equipment described. © Fulham Company Limited, All Rights Reserved.