

Project

SPECIFICATION SHEET: FH12-UNV-1400L-TM



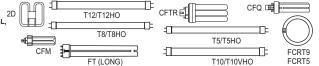
Remarks
Description: Firehorse Emergency Ballast for use with or without AC ballast designed to add emergency lighting when main AC power
interrupted for minimum of 90 minutes at reduced illumination. The emergency ballast is not intended for general purpose lighting applications.

is Complies with minimum light output for emergency lighting equipment as per UL 924, supplement "SH". Consult with factory when using EM Ballast with low mercury lamps (TCP). This unit has all wire leads on back side (suffixes "TM").

Type

This Ballast Will Operate Following Lamps.

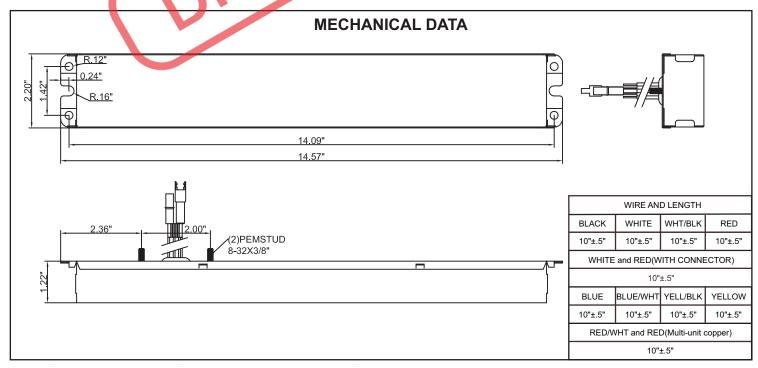
1 X F14T5, F21T5, F28T5, F35T5, F24T5HO, F39T5HO, F54T5HO 49W, F54T5HO 54W, F25T8, F32T8(32W), F40T8, F58T8, F70T8, F96T8SL, F32T8(25W), F32T8(26W), F32T8(30W), F60T8HO, F72T8HO, F48T10VHO(110W), F40T12, F60T12SL, F72T12SL, F96T12SL, F60T12HO, F72T12HO, F84T12HO(55W), F96T12HO(110W), F124V2TW, FT36/39W, FT40W, FT50W, FT55W, CFTR 26W, CFTR 32W, CFTR 32W, CFM 32W,



Model #_

2 X F1415, F24T5HO, F39T5HO, F17T8, F25T8, F32T8(32W), F20T12, F30T12, F40T12, FT18W, FT24/27W, FT36/39W, CFQ13W, CFQ18W, CFQ 26W, CFTR 13W, CFTR 18W, CFTR 26W, CFTR 32W, 2D28W, 2D38W

ELECTRICAL DATA				
BALLAST TYPE / OUTPUT TYPE	EMERGENCY / AC			
INPUT VOLTAGE	120V - 277V ± 10%, 50/60 Hz			
AC INPUT POWER RATING	4W			
AC INPUT CURRENT RATING	60mA @ 120VAC / 40mA @ 277VAC			
BATTERY TYPE	MAINTENANCE FREE - HIGH TEMPERATURE RECHARGEABLE SEALED NI-CAD			
BATTERY VOLTAGE	12.0Vdc			
BATTERY CHARGING CURRENT	120mA			
BATTERY RATING	24.0Wh			
BATTERY CAPACITY	2.0Ah			
TEMPERATURE RATING (AMBIENT)	0°C TO 55°C (32°F TO 131°F)			
MAX INITIAL LIGHT OUTPUT	1400 LUMENS			
MINIMUM ILLUMINATION TIME	90 MINUTES			
RECHARGE TIME	24 HOURS			
TEST SWITCH TYPE	ILLUMINATED TEST SWITCH PILOT LIGHT W/ REMOTE PLATE			
CHARGING INDICATOR LIGHT TYPE	LED			
CASE PROFILE	14.5"L X 2.2"W X 1.2"H X 14.0" MOUNTING CENTER			
CASE WEIGHT	2.8 lbs.			
CASE TYPE	VANDAL RESISTANT - SEALED			
CASE CONTRUCTION	PAINTED STEEL			
WIRE CONNECTION	STANDARD WIRE LEADS			
APPROVAL CLASS	UL / CUL - LISTED FOR DAMP LOGATION - FACTORY OR FIELD INSTALLATION			
CODE COMPLIANCE	MEETS OR EXCEEDS UL924 N.E.C AND NFPA 101 LIFE SAFETY CODE EMERGENCY OPERATING REQUIREMENT			
AC COMPATIBILITY	ELECTRONIC PLUORESCENT - STANDARD AND DIMMING			
LAMP COMPATIBILITY	FLUORESCENT SINGLE/BI-PIN/4-PIN WITHOUT INTEGRAL STARTER			
FIXTURE COMPATIBILITY	INDOOR SWITCHED AND UN-SWITCHED TYPE			
END OF LIFE (EOL) COMPATIBILITY	YES (TIME DELAY CIRCUIT)			
WARRANTY	5 YEARS			





SPECIFICATION SHEET: FH12-UNV-1400L-TM



APPLICATION

The FireHorse emergency ballast can be used to add emergency lighting with or without an AC ballast and with most fluorescent luminaires without affecting normal luminaire operation. The emergency ballast is designed for factory or field installation and can be mounted on top, inside, or remote from the luminaire.

If used in an emergency-only luminaire, no AC ballast is required. The FireHorse emergency ballast is not suitable for use in air handling heated air outlets, outdoor, wet, or hazardous locations. The emergency ballast should not be installed near gas or electric heaters. The FireHorse emergency ballast is rated for Indoor Dry/Damp locations, including luminaires rated for UL wet locations.

OPERATION

The FireHorse emergency ballast is designed to immediately switch to the emergency mode when the primary AC power is interrupted, illuminating one or two lamps at a reduced lumen output for a minimum of 90 minutes. Upon restoration of primary AC power; the FireHorse emergency ballast immediately returns to a battery charging mode. The LED indicator light source when illuminated indicates battery is in charge mode when AC power is applied. It is recommended and by code required to test the emergency ballast every 30 days to ensure that the ballast is functioning as evidenced by reduced illumination of one or two lamps when pushing the test switch. It is also recommended a 90 minute discharge test is performed one time every 12 months. Battery requires 24 hours to fully re-charge.

INSTALLATION

The FireHorse emergency ballast may be used with either a switched or un-switched luminaire. If a switched luminaire is used, an un-switched hot lead must be connected to the emergency ballast to ensure the ballast remains in an uninterrupted charge condition while primary AC power source is active. Reference Installation Instructions for appropriate wiring or contact Fulham Customer Service.

The FireHorse emergency ballast must be fed from the same branch circuit as the AC ballast. Installation is not recommended with luminaires where the ambient temperature may fall below 0° C for extended periods as this may affect the operation of the emergency ballast.

REMOTE MOUNTING

The FireHorse emergency ballast may be remote-installed up to half the distance the AC ballast manufacturer recommends for remote mounting the AC ballast from the lamp, or up to 50 feet, whichever is less distance. The remote test switch plate may be mounted within 50 feet of the luminaire and is subject to NEC and applicable local electrical code

UL and CODE COMPLIANCE

The FireHorse emergency ballast has been tested by Underwriters Laboratories in accordance with the standards contained in UL924, "Emergency Lighting and Power Equipment", and is UL approved for factory or field installations. Emergency illumination time meets or exceeds the National Electrical Code (NEC), Life Safety Code (NFPA-LSC) and UL 90 minute requirements. This product does not meet CEC Title 20 Code of Regulations.

BATTERY

The FireHorse emergency ballast contains a uniquely constructed, high-temperature rechargeable nickel cadmium battery. The battery is sealed within the ballast housing and is not replaceable. The battery must be recycled or disposed of properly and in compliance with federal, state and local regulations.

EMERGENCY ILLUMINATION

Illumination output varies with number of lamps, either 1 or 2 lamps, and lamp wattage requirement. The FireHorse model FH12-UNV-1400L-TM is designed to produce 1400 initial emergency lumen output, if model works with 2 lamps the total initial lumens is distributed between the 2 illuminated lamps. Refer to Table 1 for average lumen output for selected lamps. This product will not operate more than one lamp in battery (EM) mode with a Rapid/Program start ballast.

Emergency lighting shall be provided by using a FireHorse emergency ballast with a standard fluorescent luminaire equipped with or without an AC ballast. The emergency ballast shall be capable of operating one or two fluorescent lamps as referenced in Table 1. The emergency ballast shall conform to specifications contained in Electrical Data Table and comply with standards set forth by the current NEC. The emergency ballast shall be UL approved for installation on top, inside, or remote from the luminaire.

NOTE: USE OF LOW MERCURY "GREEN" LAMPS

A growing number of fluorescent lamp manufacturers have reduced the level of mercury content in their products. While this is helpful to the environment, the lower mercury content makes the lamp more difficult to start in emergency mode, particularly in a compact fluorescent cold-start emergency-only application without an AC ballast. Please contact Fulham Customer Service for further assistance if needed.

WARRANTY

Fulham Co., Inc. extends limited warranty only to the original purchaser or to the first user for the period of 5 years from the date of manufacture as indicated by the date code stamped on each product and when properly installed and under normal conditions of use. For additional warranty guide line, please refer to our Complete Product Catalog (www.fulham.com) OR call Customer Service at 1-323-779-2980. Due to a program of continuous improvement, Fulham Co., Inc. reserves the right to make any variation in design or construction to the equipment described.





Hardware kit and instruction sheets are included with EM Ballast

TABLE 1
LUMEN OUTPUT CHART

FH12-UNV-1400L-TM	WATTS	INITIAL LUMEN OUTPUT			
WITHOUT INTEGRAL STARTER		1 LAMP	2-LAMPS		
F14T5	14W	700-1400	700-1400		
F21T5	21W	700-1400	X		
F28T5	28W	1000-1400	X		
F35T5	35W	1000-1400	X		
F24T5HO	24W	1100-1400	1100-1400		
F39T5HO	39W	1100-1400	1100-1400		
F54T5HO	49W	1100-1400			
			X		
F54T5HO	54W	1100-1300	X 700 4400		
F17T8	17W	X	700-1400		
F25T8	25W	1100-1400	1100-1400		
F32T8	25W	1100-1400	Х		
F32T8	28W	1100-1400	Х		
F32T8	30W	1100-1400	Х		
F32T8	32W	1100-1400	1100-1400		
F40T8	40W	1100-1400	Х		
F58T8	58W	1000-1400	Х		
F60T8HO	55W	1000-1400	Х		
F70T8	59W	1000-1400	Х		
F72T8HO	65W	1000-1400	X		
F96T8SL	59W	1000-1400	X		
F48T10VHO	110W	1000-1400	X		
F20T12	20W	X	1000-1400		
F30T12	30W	X	1000-1400		
F40T12	40W	1000-1400	1000-1400		
F40112 F60T12HO	75W	1000-1400	X		
F60T12SL	50W	1000-1400	Х		
F72T12HO	85W	1000-1400	Х		
F72T12SL	56W	1000-1400	Х		
F84T12HO	100W	1000-1400	Х		
F96T12HO	95W	1000-1400	Х		
F96T12HO	110W	1000-1400	Х		
F96T12SL	60W	1000-1400	Х		
FT18W	18W	Х	1000-1400		
FT24W	24W	1000-1400	1000-1400		
FT27W	27W	1000-1400	1000-1400		
FT36W	36W	1000-1400	1000-1400		
FT39W	39W	1000-1400	1000-1400		
FT40W	40W	1000-1400	Х		
FT50W	50W	1000-1400	Х		
FT55W	55W	1000-1400	Х		
CFTR13	13W	Х	1000-1400		
CFTR18	18W	X	1000-1400		
CFTR26	26W	1000-1400	1000-1400		
CFTR32	32W	1000-1400	1000-1400		
CFTR42	42W	1000-1400	X		
CFQ13	13W	700-1400	700-1400		
CFQ18	18W	700-1400	700-1400		
CFQ16 CFQ26	26W	1000-1400	1000-1400		
CFM 57W CRT5 22W	57W 22W	1000-1400	X		
		700-1400			
CRT5 40W	40W	1000-1400	X		
CRT5 55W	55W	1000-1400	Х		
CRT9 40W	40W	1000-1400	Х		
2D28W	28W	700-1400	700-1400		
2D38W	38W	700-1400	700-1400		
FBO24T8	24W	700-1400	Х		
FBO31T8	31W	700-1400	Х		
Partial list of lamps operated - contact Fulham Customer Service when					

Partial list of lamps operated - contact Fulham Customer Service when referencing alternative lamps - lumen ratings may vary with lamp specifications, light loss, lamp and luminaire maintenance and other utilization factors. NOTE: WIRING DIAGRAMS SHOWN ON SEPARATE SHEET

"X" INDICATES LAMP COMBINATION NOT COMPATIBLE

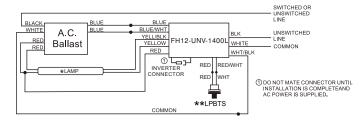


SPECIFICATION SHEET: FH12-UNV-1400L-TM

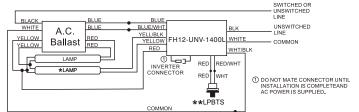


EMERGENCY BALLAST AND AC BALLAST MUST BE FED FROM THE SAME BRANCH CIRCUIT TYPICAL SCHEMATICS ONLY. MAY BE USED WITH OTHER BALLASTS. CONSULT THE FACTORY FOR OTHER WIRING DIAGRAMS.

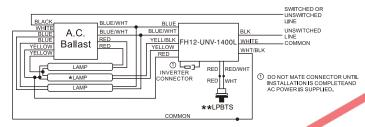
1. ONE (1) LAMP RAPID START AC BALLAST




2. TWO (2) LAMPS RAPID START AC BALLAST



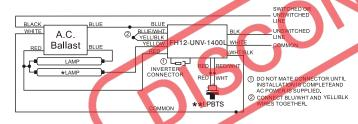
3. THREE (3) LAMPS RAPID START AC BALLAST



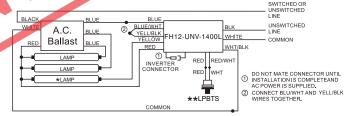
4. ONE (1) LAMP INSTANT START AC BALLAST



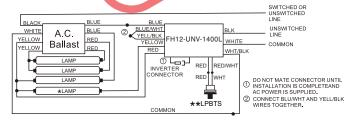
5. TWO (2) LAMPS INSTANT START AC BALLAST



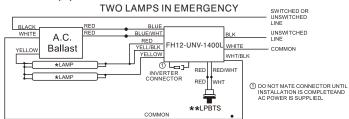
THREE (3) LAMPS INSTANT START AC BALLAST



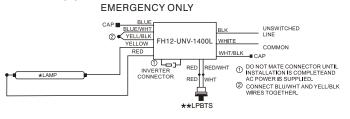
7. FOUR (4) LAMPS INSTANT START AC BALLAST



8.TWO (2) LAMPS INSTANT START AC BALLAST



9. ONE (1) LAMP WITHOUT AC BALLAST



NOTE: THIS PRODUCT WILL NOT OPERATE MORE THAN ONE LAMP IN BATTERY (EM) MODE WITH A RAPID/PROGRAM START BALLAST.

*AC / EMERGENCY

**LIGHTED PUSH BUTTON TEST SWITCH (LPBTS)

USE PROPER CAPS TO TAP UNUSED LEADS